

Hamilton Reference Guide HPLC Columns and Accessories




HPLC Columns and Accessories

Introduction	4
Choosing HPLC Products	6
HPLC 101	10
Separation Mechanisms How to Choose Column Specifications Column Accessories Custom Columns	12
Reversed-Phase Chromatography Columns	14
Polymer-Based Resins	
PRP-C18PRP-1 PRP-3PRP-h5	17 18
Silica-Based Resins	22
HxSil C8 and HxSil C18	23
Ion Chromatography Columns	24
Anion Exchange Columns	27 30 31 32 33 34 35 35
Ion Exclusion Columns	
PRP-X300	

HPLC Columns	
Technical Reference	41
Care and Storage	42
Precautions in Column Care	
Storage	43
Resin Specifications	44
Reversed-Phase Resins	44
Anion Exchange Resins	45
Cation Exchange Resins	45
Ion Exclusion Resins	45
Useful Calculations	46
Retention Factor	46
Selectivity	46
Plate Count	46
Tailing Factor	47
Maximum Column Load	47
Resolution	47
Index	48







HPLC Columns and Accessories

Hamilton's commitment to chromatography expanded into HPLC columns about 35 years ago. Hamilton was one of the first companies to understand the unique qualities of polymer-based columns and how the technology could advance the field of HPLC. Following significant research and advancements by its team of engineers and scientists, Hamilton's first line of pressure-stable, polymeric HPLC columns was created, making it a pioneer in the development and manufacturing of polystyrene-divinylbenzene (PS-DVB) polymers

for HPLC applications. Today Hamilton offers 21 different HPLC column packings for four different modes of separation. All Hamilton columns are made and tested in house to ensure the highest quality products. In this reference guide you will find all of the information needed to choose the Hamilton column best suited to your needs and how to care for your column of choice. The technical references also include useful calculations for analyzing chromatographic data.



Introduction

These pages can be used to determine the best Hamilton HPLC products for a given application by separation mechanism, molecular weight of analyte, USP listing, or detector.



Introduction

P. 6

Reversed-Phase Chromatography Columns

This section contains both polymeric and silica resins.



Reversed-Phase Chromatography Columns

P. 14

Ion Chromatography Columns

Turn to this section for anion exchange, cation exchange, and ion exclusion resins.



Ion Chromatography Columns

P. 24

HPLC Columns and Accessories

Technical Reference

Information on care and storage, resin specifications, and common calculations can be found here.



HPLC Columns and Accessories Technical Reference

P. 4

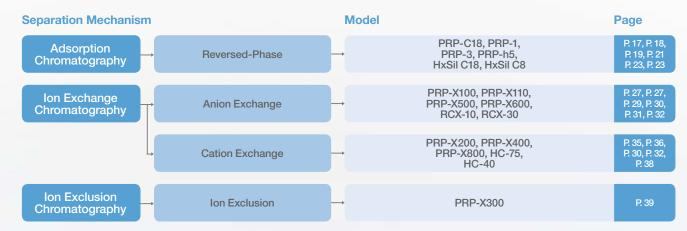


Choosing HPLC Products

Which columns are available for the separation mechanism I need?

Hamilton offers HPLC columns designed for reversed-phase, anion exchange, cation exchange, and ion exclusion separations. If the desired separation mechanism is known, use the following chart to find columns of that type. If the desired separation mechanism is not known, see HPLC 101 or one of the other decision trees.

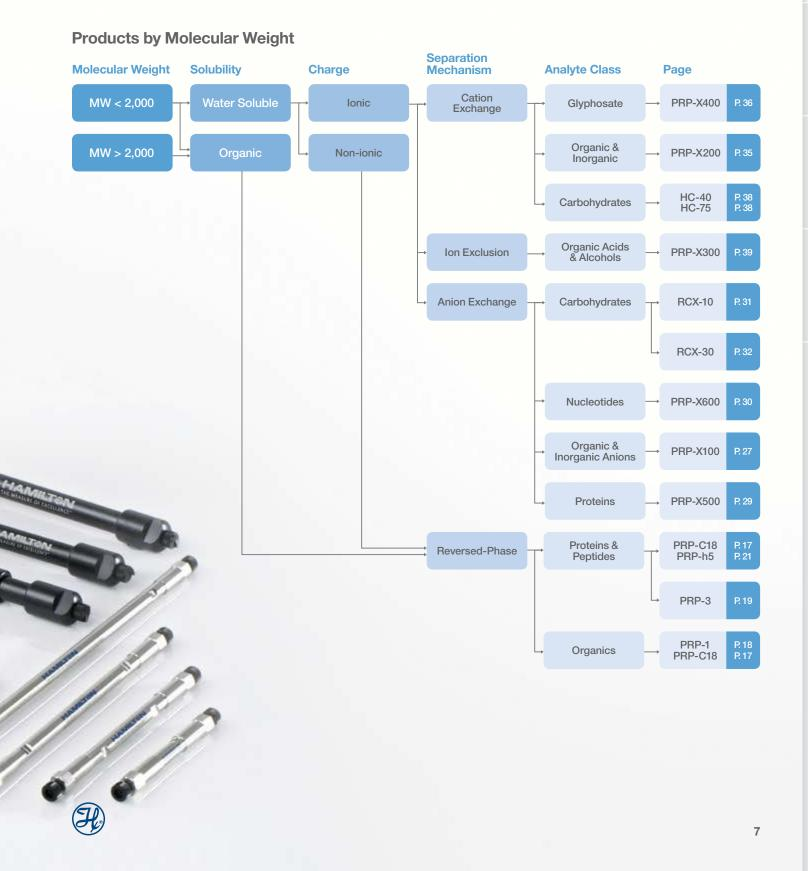
Products by Separation Mechanism





Which column is right for the molecular weight of my analyte?

Use the following flow chart to determine the best-suited column resin for a given molecular weight of analyte. Go to the corresponding page number(s) for more information.



HPLC COLUMNS AND ACCESSORIES | INTRODUCTION

Which columns work with my required USP listing?

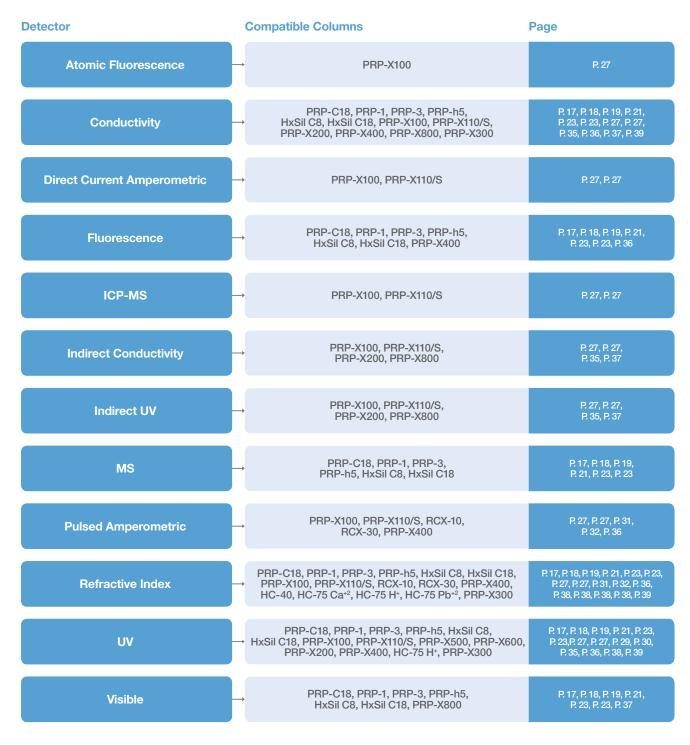
This list can be used to identify the Hamilton column equivalents to United States Pharmacopeial Convention (USP) listings.

USP Listing	Description	Hamilton Columns	Page
L1	Octadecylsilane chemically bonded to porous silica or ceramic micro-particles, 1.5 to 10 µm in diameter, or a monolithic rod.	→ HxSil C18	P. 23
L7	Octylsilane chemically bonded to totally porous or superficially porous silica particles 1.5 to 10 µm in diameter, or a monolithic rod.	→ HxSil C8	P. 23
L17	Strong cation-exchange resin consisting of sulfonated cross-linked styrene-divinylbenzene copolymer in the hydrogen form, 6 to 12 μm in diameter	HC-75 H ⁺ PRP-X200 PRP-X300	P. 38 P. 35 P. 39
L19	Strong cation-exchange resin consisting of sulfonated cross-linked styrene-divinylbenzene copolymer in the calcium form, 5 to 15 μm in diameter	→ HC-40 Ca+2 HC-75 Ca+2	P. 38 P. 38
L21	A rigid, spherical styrene-divinylbenzene copolymer, 3 to 30 μm in diameter	→ PRP-1 PRP-3	P.18 P.19
L22	A cation-exchange resin made of porous polystyrene gel with sulfonic acid groups, 5 to 15 μm in diameter	→ PRP-X200 PRP-X300	P. 35 P. 39
L23	An anion-exchange resin made of porous polymethacrylate or polyacrylate gel with quartenary ammonium groups, 7 to 12 μm in size	→ PRP-X500	P. 29
L34	Strong cation-exchange resin consisting of sulfonated cross-linked styrene-divinylbenzene copolymer in the lead form, 7 to 9 μm in diameter	→ HC-75 Pb+²	P. 38
L47	High capacity anion-exchange microporous substrate, fully functionalized with trimethylamine groups, 8 μm in diameter	PRP-X100, PRP-X110/S, RCX-10, RCX-30	P. 27, P. 27, P. 31, P. 32




Which columns are compatible with my detector?

There is often little flexibility in detector choice. Use this list for examples of which columns are compatible with certain detectors. It is important to note that this list is not complete, only representative, and that more important than column compatibility is analyte compatibility with detectors.







HPLC 101

This section is designed to guide decisions necessary for column selection. It includes information on each parameter that goes into choosing a column to ensure that you make the best choice for your needs.

Separation Mechanisms Reversed-Phase, Ion Exhange, Exchange Capacity, Ion Exclusion How to Choose Column Specifications Scale of Separations, How to Choose PEEK or Stainless Steel Hardware, Column Length, Column Diameter, Particle Size Column Accessories Why to Use a Guard Column, Bulk Resin, Column Hardware Custom Columns P. 13 P. 13



Separation Mechanisms

Reversed-Phase

The reversed-phase separation mechanism is based on the relative hydrophobicities of the components in a sample mixture. The stationary phase is highly hydrophobic. The mobile phase is significantly less hydrophobic than the stationary phase, resulting in preferential retention of more hydrophobic sample components. Reversed-phase HPLC is useful for moderately polar compounds.

Ion Exchange

Ion exchange is a separation mechanism based on the relative ionic strengths of the components in a sample mixture. The stationary phase is a charged material that will preferentially retain species with the opposing charge. This mechanism is useful for separating species of like charge, since charged species compete to pair with the opposing charge of the column. Anion exchange HPLC has a positively charged stationary phase that retains negatively charged species. The opposite is true for cationic exchange. Elution in ion chromatography is affected by mobile phase pH and ionic-strength, and to a lesser extent, operation temperature. The ability to use the full pH range and elevated temperatures are distinct advantages of Hamilton ion exchange columns compared to silica-based supports. Ion chromatography greatly reduces sample pretreatment and improves the accuracy and precision of results.

Exchange Capacity

Ion exchange capacity is a measurement of the number of positive charges (cations) or negative charges (anions) that the exchange resin can bind to and is reported in singly charged ion equivalents per 1 gram of resin. Exchange capacity is dependent upon the pH of the mobile phase and in anion exchange chromatography; as mobile phase acidity decreases (pH increases), the exchange capacity decreases. In cation exchange chromatography, the inverse is true.

Ion Exclusion

Ion exclusion chromatography is a technique applied to separate ionic from nonionic compounds and mixtures of organic acids and alcohols. The electric charge sign of the dissociated functional groups of the ion exchange resin is the same as the electric charge sign of the analyzed ionic compound, excluding them from the pores of the support resin and eluting first while the nonionic species elute later.



How to Choose Column Specifications

Scale of Separations: Analytical, Preparative, or Semi-Preparative Column

The sample amount needed to be purified or separated for analysis will dictate which scale of chromatography is needed. In general, the scales of chromatography are microbore, analytical, semi-preparative, and preparative. Nanoscale and microscale are smaller scale ranges but are not covered in Hamilton's product offerings. Columns with inside diameters of 1.0 mm to 2.1 mm can be classified as microbore, 4.0 mm to 4.6 mm as analytical, 7.0 mm to 10 mm as semi-preparative, and 21.2 mm and higher as preparative. Hamilton lists both microbore and analytical scale products as "analytical" products.

Required sample loading needs to be considered for determining which scale to use. A good starting point is that a 4.1 x 150 mm HPLC column packed with 5 μ m PS-DVB particles will typically be able to bind up to 10 mg of sample on a Hamilton column. With this in mind, a linear scale up or down can be calculated to determine which column size is needed for more or less sample.

The scale of chromatography needed for a given application will determine the appropriate column hardware size and particle size.

Scale	Column Tube ID (mm)	Particle Size (µm)
Microbore	1.0 – 2.1	5
Analytical	4.0 – 4.6	5 or 7
Semi-preparative	7.0 – 10	10, 12 – 20
Preparative	> 21.2	12 – 20, 30 – 50

It may be necessary to increase the size of a chromatography column in order to increase the production capacity of a process. When scaling a separation from microbore to analytical, or analytical to semipreparative or preparative scale, it is important to maintain linear flow rates. This ensures that gradients are accurately replicated with increased scale, thus maintaining the desired elution time of analytes. As the sample amount and flow rate are increased with increasing scale, the particle size of the stationary phase will also need to be increased to prevent overpressuring the system.

Scale-Up Calculations

Column hardware scale-up based on sample loading:

$$\left(\frac{load_2}{load_1}\right) = \left(\frac{radius_2}{radius_1}\right)^2$$

Linear scale-up flow rate calculation:

$$\frac{\text{volume flow}_2}{\text{volume flow}_1} = \frac{\text{load}_2}{\text{load}_1}$$



How to Choose PEEK or Stainless Steel (SS) Hardware

Hamilton offers both stainless steel and PEEK column hardware options. PEEK is typically used in cases where biocompatibility is a serious concern. Stainless steel hardware is unlikely to leach into samples, but PEEK can be used to further reduce the likelihood of leaching.

Column Length

Column length is one parameter that can be used to optimize a separation. Longer columns give better separation efficiency at the cost of time. Shorter columns can be used for faster separations with lower resolution. Depending on the complexity or number of analytes in the sample, a shorter column may be sufficient for a good separation.

Column Diameter

Column diameter can also be used to optimize a separation. Columns with a smaller diameter (inner diameter, or ID) should be chosen when sample amounts are limited. Since detection methods are sensitive to sample concentration, the amount of mobile phase needs to be reduced if a smaller amount of sample will be analyzed. Employing a smaller diameter column will give a stronger detector signal with limited sample amounts. Columns with a larger diameter are used to increase sample capacity or when more product yield is needed.

Particle Size

Smaller particles provide more efficient separations with sharper peaks but result in higher backpressure. Complex mixtures with many similar components should be separated with a high efficiency column with 5 μm particles or smaller. Simpler mixtures of structurally different sample components can be separated on columns with 7 μm or 10 μm or larger particles.

Column Accessories

In addition to chromatography columns, Hamilton also offers guard columns, bulk resin, and column hardware.

Why Use a Guard Column



Guard columns can provide many benefits when used upstream from an analytical, preparative, or semi-preparative column. Guard columns are typically

chosen to have the same packing as the primary column. Any compounds or particulate material that would block the frits or highly adsorb to the primary column will do so on the guard column, thereby protecting and extending the lifetime of the more costly column. In addition to protective uses, guard columns can be used as sacrificial preparative components.

With some applications, guard columns can be used instead of solid-phase extraction or other matrix-removing preparative steps. In many cases, this can reduce the preparative cost per sample. The use of a guard column will protect the investment of an analytical, preparative, or semi-preparative column.

Bulk Resin

Hamilton chromatography resins can be ordered in bulk, i.e. not packed into column hardware. This is a low cost approach to application-specific testing and analyses. Bulk resin can also be



purchased to pack your own columns. For information about ordering bulk resin, see the desired resin in the product section of this guide ("How to Choose Column Specifications" on page 12).

Column Hardware



Stainless steel or PEEK column hardware can be custom ordered without resin packing. For pricing and ordering information please contact HPLC@ HamiltonCompany.com.

Custom Columns


Can't find the exact product you're looking for? Hamilton also offers the ability to design and purchase custom chromatography columns. Choose the material and dimensions of your column hardware and choose your column resin. For pricing and ordering information, call or email us, or visit our website.





Reversed-Phase Chromatography Columns

Hamilton reversed-phase HPLC columns are extremely durable and long-lasting. Hamilton offers four polymeric packing materials and two functionalized silica packing materials for reversed-phase separations. The different properties and functionalities of these six packing materials provide a broad range of possible separations. Each resin is also available as a guard column or as bulk resin.



Polymer-Based Resins

Hamilton polymeric resins provide selectivity different from traditional silica columns with the added benefits of higher tolerances for extreme pH and temperature than traditional silica columns.



Silica-Based Resins

Retention in reversed-phase silica columns tends to increase with lipophilicity. C18 functionalization retains hydrophobic compounds longer than C8. Hamilton offers two types of silicabased columns, C18 and C8 functionalization.



Polymer-Based Resins

P. 16

Silica-Based Resins

P. 22

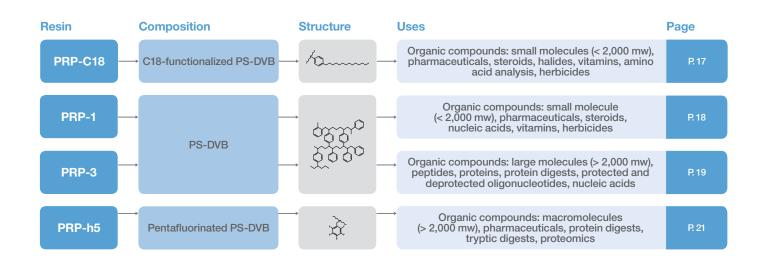




Polymer-Based Resins

In the early stages of reversed-phase chromatography, columns were typically packed with a silica bead functionalized with a C18 chain. These columns were revolutionary for their time but are being replaced by modern polymeric supports. Polymer supports provide an alternate selectivity to silica columns with the additional benefit of increased sample recovery. Hamilton offers four reversed-phase resins based on poly(styrene-divinylbenzene) (PS-DVB) with three different functionalizations

including octadecylation, uncoated PS-DVB, and pentafluorination, each beneficial for different analyses. Each resin has a characteristic pore size or range of pore sizes and comes in a variety of formats (i.e. columns, bulk resins, and guard cartridges) and column dimensions. Hamilton polymeric columns are stable over the full pH range and compatible with virtually any aqueous or organic mobile phase. Thermal stability is maintained well over 85 °C.





PRP-C18

PRP-C18 columns have genuine pH and chemical stability. The stationary phase stands up to prolonged exposure to concentrations as high as 1 M NaOH and $\rm H_2SO_4$, with no measurable decrease in performance. The support does not strip, bleed, or dissolve at any pH. It can therefore perform reliably and reproducibly throughout the extended life of the column, regardless of mobile phase conditions.

Pore Size: 100 Å

Material: C18-functionalized PS-DVB

Applications: Organic compounds: small molecules (< 2,000 mw), pharmaceuticals, steroids, halides, vitamins, amino acids, herbicides. High pH applications.

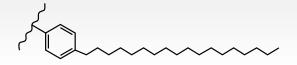
Stainless Steel Columns

ID	Length	Particle Size	P/N
	50 mm	5 μm	79672
2.1 mm	150 mm	5 μm	79673
	250 mm	5 μm	79674
	50 mm	5 μm	79675
4.6 mm	150 mm	5 μm	79676
	250 mm	5 μm	79677
21.2 mm	250 mm	12 – 20 μm	79678
Custom colui	mns are available. I	Learn more by visiting	our website.

PEEK Columns

	ID	Length	Particle Size	P/N
		50 mm	5 μm	79679
	2.1 mm	150 mm	5 μm	79680
		250 mm	5 μm	79681
		50 mm	5 μm	79682
	4.6 mm	150 mm	5 μm	79683
		250 mm	5 μm	79684

Custom columns are available. Learn more by visiting our website.



Guard Cartridge Kits and Accessories

Size/Material	Description	P/N
	Kit (1 Holder, 2 Cartridges)	79685
Analytical / SS	Replacement Cartridges, 5/pack	79686
	Cartridge Holder	32908
A 1.1' 1.7	Kit (1 Holder, 2 Cartridges)	79687
Analytical / PFFK	Replacement Cartridges, 5/pack	79688
	Cartridge Holder	79477
	Kit (1 Holder, 1 Cartridge)	79689
Semiprep/ Prep / SS	Replacement Cartridges, 2/pack	79690
	Cartridge Holder	5095-01

Guard Columns

ID	P/N		
Analytical Guard Column	79291		
Semiprep/Preparative Guard Column	79918		
Custom columns are available. Learn more by visiting our website.			

Particle Size	Quantity	P/N
5 μm	1 Gram	79791
10 µm	1 Gram	79792
12 – 20 μm	1 Gram	79793



REVERSED-PHASE CHROMATOGRAPHY COLUMNS | POLYMER-BASED RESINS

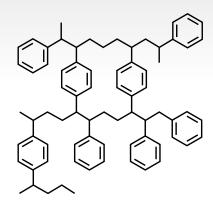
PRP-1

PRP-1 columns have inherent reversed-phase separation qualities that eliminate the requirement for a stationary phase coating. Hydrolysis of the stationary phase coating is often the limiting factor in column lifetime, so the lack of coating on the PRP-1 resin extends the longevity of the column. PRP-1 also have exceptional sample recovery (≥ 95%).

Pore Size: 100 Å

Material: PS-DVB

Applications: Organic compounds: small molecules (< 2,000 mw), pharmaceuticals, steroids, nucleic acids, vitamins, herbicides.



Stain		Ctal	_	
SIAIN	1655	Sieei	U	IUMNS

ID	Length	Particle Size	P/N
	50 mm	5 μm	79751
1.0 mm	50 mm	7 μm	79755
	150 mm	5 μm	79753
2.1 mm	100 mm	5 μm	79790
2.1 111111	150 mm	5 μm	79366
	50 mm	5 μm	79443
	100 mm	5 μm	79479
	150 mm	5 μm	79444
4.1 mm	150 mm	7 μm	79529
4.1 111111	150 mm	10 µm	79425
	250 mm	5 μm	79820
	250 mm	7 μm	79422
	250 mm	10 µm	79427
	100 mm	10 µm	79495
7.0 mm	305 mm	5 μm	79795
	305 mm	10 µm	79426
	50 mm	7 μm	79367
	100 mm	5 μm	79355
10 mm	100 mm	10 µm	79499
	250 mm	7 μm	79531
	250 mm	10 μm	79496
	75 mm	5 μm	79154
01.0 mm	250 mm	7 μm	79352
21.2 mm	250 mm	10 μm	79478
	250 mm	12 – 20 μm	79428
30 mm	250 mm	12 – 20 μm	79229
50 mm	250 mm	10 μm	79567
50 mm	250 mm	12 – 20 μm	79493
101.6 mm	250 mm	12 – 20 μm	79525
101.6 mm, Repack	250 mm	12 – 20 µm	79800

Custom columns are available. Learn more by visiting our website.



PRP-1 (Cont.)

PEEK Columns

	ID	Length	Particle Size	P/N
		100 mm	5 μm	79558
		150 mm	5 μm	79423
	4.6 mm	150 mm	10 μm	79351
	4.6 mm	250 mm	5 μm	79571
		250 mm	7 μm	79380
		250 mm	10 μm	79381

Custom columns are available. Learn more by visiting our website.

Guard Cartridge Kits and Accessories

Description	P/N
Kit (1 Holder, 2 Cartridges)	79447
Replacement Cartridges, 5/pack	79445
Cartridge Holder	32908
Kit (1 Holder, 2 Cartridges)	79317
Replacement Cartridges, 5/pack	79318
Cartridge Holder	79477
Kit (1 Holder, 1 Cartridge)	79121
Replacement Cartridges, 2/pack	79122
Cartridge Holder	5095-01
	Kit (1 Holder, 2 Cartridges) Replacement Cartridges, 5/pack Cartridge Holder Kit (1 Holder, 2 Cartridges) Replacement Cartridges, 5/pack Cartridge Holder Kit (1 Holder, 1 Cartridge) Replacement Cartridges, 2/pack

Guard Columns

ID	P/N
Analytical Guard Column	79286
Semiprep/Preparative Guard Column	79912
Custom columns are available. Learn more by visiting our website.	

Bulk Resin

Particle Size	Quantity	P/N
5 μm	1 Gram	79578
7 μm	1 Gram	79579
10 μm	1 Gram	79580
12 – 20 μm	1 Gram	79581
20 – 30 μm	1 Gram	79750
30 – 50 μm	1 Gram	79582
50 – 75 μm	1 Gram	79583

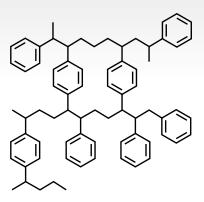
PRP-3

Hamilton PRP-3 columns are based off of the PRP-1 with a larger pore size for protein separation. This column resin has no silanol groups, so irreversible protein adsorption is not a concern, giving analytes such as proteins a recovery of > 90%. This stable material also allows the use of concentrated acids, chaotropes, and even detergents to minimize problems with protein solubility.

Pore Size: 300 Å

Material: PS-DVB

Applications: Organic compounds: large molecules (> 2,000 mw), peptides, proteins, protein digests, protected and deprotected oligonucleotides, nucleic acids.





REVERSED-PHASE CHROMATOGRAPHY COLUMNS | POLYMER-BASED RESINS

PRP-3 (Cont.)

Stainless Steel Columns

ID	Length	Particle Size	P/N
2.1 mm	150 mm	10 μm	79392
4.1 mm	150 mm	10 μm	79466
4.1 111111	250 mm	10 μm	79794
7.0 mm	305 mm	10 μm	79468
10 mm	250 mm	10 μm	79526
	100 mm	10 μm	79186
21.2 mm	250 mm	10 μm	79147
	250 mm	12 – 20 μm	79469

Custom columns are available. Learn more by visiting our website.

PEEK Columns

ID	Length	Particle Size	P/N
4.6 mm	150 mm	10 μm	79382
4.0 111111	250 mm	10 μm	79574

Custom columns are available. Learn more by visiting our website.

Guard Cartridge Kits and Accessories

Size/Material	Description	P/N
	Kit (1 Holder, 2 Cartridges)	79461
Analytical / SS	Replacement Cartridges, 5/pack	79454
	Cartridge Holder	32908
	Kit (1 Holder, 2 Cartridges)	79393
Analytical / PEFK	Replacement Cartridges, 5/pack	79395
	Cartridge Holder	79477
	Kit (1 Holder, 1 Cartridge)	79123
Semiprep/ Prep / SS	Replacement Cartridges, 2/pack	79124
	Cartridge Holder	5095-01

Guard Columns

ID	P/N
Analytical Guard Column	79295
Semiprep/Preparative Guard Column	79920

Custom columns are available. Learn more by visiting our website.

Particle Size	Quantity	P/N
10 μm	1 Gram	79701
12 – 20 μm	1 Gram	79702



PRP-h5

PRP-h5 is a PS-DVB base modified through pentafluorination of the benzene moiety. The fluorine functionalization provides a unique selectivity that can separate many analytes not resolved on traditional columns. This is especially true for halogenated compounds.

Pore Size: 300 Å

Material: Pentafluorinated PS-DVB

Applications: Organic compounds: large molecules (> 2,000 mw), halogenated compounds, pharmaceuticals, protein digests, tryptic digests, proteomics.



Stainless Steel Columns

ID	Length	Particle Size	P/N
2.1 mm	100 mm	5 μm	79270
2.1 111111	150 mm	5 μm	79271
	50 mm	5 μm	79261
4.6 mm	100 mm	5 μm	79262
4.0 111111	150 mm	5 μm	79272
	250 mm	5 μm	79273
10 mm	100 mm	5 μm	79263
10 111111	150 mm	5 μm	79274

Custom columns are available. Learn more by visiting our website.

Guard Columns

ID	P/N
Analytical Guard Column	79296
Semiprep/Preparative Guard Column	79921

Custom columns are available. Learn more by visiting our website.

Guard Cartridge Kits and Accessories

Size/Material	Description	P/N
Analytical / SS	Kit (1 Holder, 2 Cartridges)	79267
	Replacement Cartridges, 5/pack	79268
	Cartridge Holder	32908
Semiprep/ Prep / SS	Kit (1 Holder, 1 Cartridge)	79277
	Replacement Cartridges, 2/pack	79278
	Cartridge Holder	5095-01

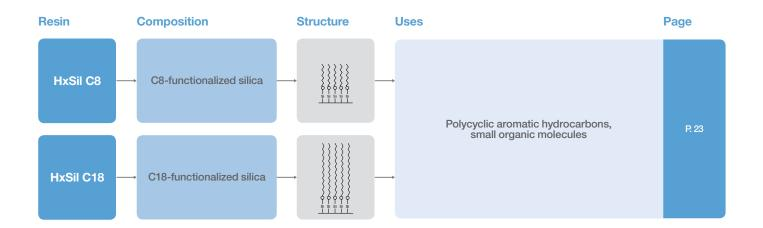
Particle Size	Quantity	P/N
5 μm	1 Gram	79269
12 – 20 μm	1 Gram	79280





Silica-Based Resins

Alkylated silica is used for reversed-phase HPLC columns. Hamilton offers two varieties of this composition: C18 and C8. C18 columns are more hydrophobic than C8 columns and thereby retain hydrophobic analytes more strongly than a C8 column will. Due to stronger retention, C18 columns tend to result in longer retention times and better separations. C8 columns result in shorter analyte retention times which produce faster analysis times.





HxSil C8 and HxSil C18

Pore Size: 110 Å

Material: C8- and C18-functionalized silica

Applications: Polycyclic aromatic hydrocarbons, small organic molecules

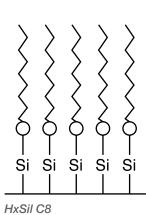
Stainless Steel Columns

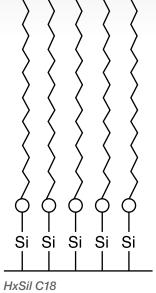
ID	Length	Particle Size	Packing	P/N
	33 mm	3 µm	C8	79116
	50 mm	3 µm	C8	79117
2.1 mm	50 mm	5 μm	C8	79107
	50 mm	3 µm	C18	79889
100	100 mm	5 µm	C8	79109
	100 mm	5 μm	C8	79101
4.6 mm	150 mm	5 μm	C18	79868
	250 mm	5 μm	C18	79869

Custom columns are available. Learn more by visiting our website.

Guard Cartridge Kits and Accessories

Size/Material	Description	Packing	P/N
	Kit (1 Holder, 2 Cartridges)	C8	79458
	Replacement Cartridges, 5/pack	C8	79451
Analytical /	Kit (1 Holder, 2 Cartridges)	C18	79459
SS	Replacement Cartridges, 5/pack	C18	79452
	Cartridge Holder	NA	32908
	Kit (1 Holder, 1 Cartridge)	C8	79135
	Replacement Cartridges, 2/pack	C8	79136
Semiprep/ Prep / SS	Kit (1 Holder, 1 Cartridge)	C18	79137
1100700	Replacement Cartridges, 2/pack	C18	79138
	Cartridge Holder	NA	5095-01





HySil C

Guard Columns

ID	Packing	P/N
Analytical Guard Column	C8	79298
Semiprep/Preparative Guard Column	C8	79922
Analytical Guard Column	C18	79299
Semiprep/Preparative Guard Column	C18	79923

Custom columns are available. Learn more by visiting our website.

Particle Size	Quantity	Packing	P/N
3 µm	1 Gram	C8	79142
5 μm	1 Gram	C8	79143
10 μm	1 Gram	C8	79144
3 µm	1 Gram	C18	79139
5 μm	1 Gram	C18	79140
10 μm	1 Gram	C18	79141



Ion Chromatography Columns

Hamilton offers HPLC columns for three types of ion chromatography (IC): anion exchange, cation exchange, and ion exclusion. IC resins are used for the separation of polar and ionizable molecules.

Hamilton columns are compatible with virtually all HPLC systems and ion chromatographs. For guidance on which type of IC column is best for your application, please see the HPLC 101 section (page 10).



ION CHROMATOGRAPHY COLUMNS

Anion Exchange

Hamilton offers seven positively charged resins for the separation of negatively charged molecules. Each resin has unique properties for different types of ions.



Anion Exchange

P. 26

Cation Exchange

Cation exchange columns are negatively charged for separation of positively charged molecules. Hamilton offers seven cation types of exchange columns for many different applications.



Cation Exchange

P. 3

Ion Exclusion

Hamilton's ion exclusion column separates ionic, weakly ionized, and nonionic compounds using a mixedmode method.



Ion Exclusion

P. 39

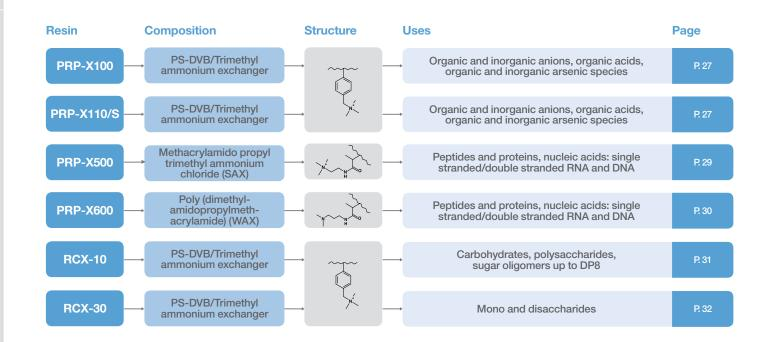




Anion Exchange Columns

Anion exchange chromatography is used for the separation and analysis of ionic compounds. Such separations are significantly affected by the pH of the mobile phase. All of Hamilton's anion exchange columns are polymeric and allow the use of the full range of pH. This means that highly acidic or highly basic conditions can be employed

for improved separations without detriment to the column. Each resin is based on a cationic functionalization of poly(styrene-divinylbenzene) (PS-DVB). Different base cations, exchange strengths, and column dimensions can be chosen to fit a broad range of needs.





PRP-X100 and PRP-X110/S

Hamilton PRP-X100 and PRP-X110 are highly stable, inert materials. For high sensitivity, Hamilton PRP-X110 ion chromatography columns are used to separate ions at concentrations from less than 20 ppb to 20 ppm. The PRP-X110 has similar selectivity to the PRP-X100 but provides lower limits of separation as a result of its lower exchange capacity.

Pore Size: 100 Å

Exchange Capacity: PRP-X100

(0.19 meg/gm), PRP-X110 (0.11 meg/gm)

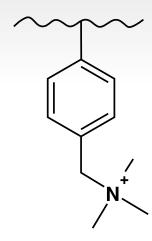
Material: PS-DVB/Trimethyl ammonium exchanger

Applications: Organic and inorganic anions, organic acids, organic and inorganic arsenic species, halides, nucleotides

PRP-X110 versus PRP-X110S columns

PRP-X110 columns are equilibrated with a 2 mM p-hydroxybenzoic acid (pH 8.5) mobile phase and are ready for use with conductivity or indirect UV detection methods.

PRP-X110S columns are equilibrated with a 1.7 mM sodium bicarbonate, 1.8 mM sodium carbonate, 0.1 mM sodium thiocyanate mobile phase and are ready for use with suppressed conductivity detection methods.



Stainless Steel Columns

ID	Length	Particle Size	Stationary Phase	P/N
	150 mm	10 μm	PRP-X100	79421
2.1 mm	250 mm	5 μm	PRP-X100	79190
	250 mm	10 μm	PRP-X100	79346
	50 mm	5 μm	PRP-X100	79810
	50 mm	10 μm	PRP-X100	79365
	100 mm	5 μm	PRP-X100	79538
	100 mm	10 μm	PRP-X100	79439
	150 mm	5 μm	PRP-X100	79812
4.1 mm	150 mm	10 μm	PRP-X100	79434
	150 mm	7 μm	PRP-X110	79732
	150 mm	7 μm	PRP-X110S	79733
	250 mm	7 µm	PRP-X110	79734
	250 mm	10 μm	PRP-X100	79433
	250 mm	7 µm	PRP-X110S	79735
21.2 mm	250 mm	12 – 20 μm	PRP-X100	79353

Custom columns are available. Learn more by visiting our website.



ION CHROMATOGRAPHY COLUMNS | ANION EXCHANGE COLUMNS

PRP-X100 and PRP-110X/S (Cont.)

PEEK Columns

ID	Length	Particle Size	Stationary Phase	P/N
	100 mm	7 μm	PRP-X110S	79743
2.1 mm	150 mm	5 μm	PRP-X100	79852
	250 mm	5 μm	PRP-X100	79670
	100 mm	5 μm	PRP-X100	79669
	150 mm	5 μm	PRP-X100	79174
4.6 mm	150 mm	7 μm	PRP-X100	79665
	150 mm	10 μm	PRP-X100	79354
	150 mm	7 μm	PRP-X110	79738
	250 mm	5 μm	PRP-X100	79181
	250 mm	7 μm	PRP-X100	79668
	250 mm	7 μm	PRP-X110S	79671
	250 mm	7 μm	PRP-X110S	79741
	250 mm	10 μm	PRP-X100	79455

Custom columns are available. Learn more by visiting our website.

Guard Columns

ID	Stationary Phase	P/N
Analytical Guard Column	PRP-X100	79287
Analytical Guard Column	PRP-X110	79293
Semiprep/Preparative Guard Column	PRP-X100	79913
Custom columns are available. Learn more	by visiting our webs	ite.

Guard Cartridge Kits and Accessories

Size/Material	Description	Stationary Phase	P/N
	Kit (1 Holder, 2 Cartridges)	PRP-X100	79448
	Replacement Cartridges, 5/pack	PRP-X100	79446
Analytical / SS	Kit (1 Holder, 2 Cartridges)	PRP-X110	79726
	Replacement Cartridges, 5/pack	PRP-X110	79728
	Cartridge Holder	NA	32908
	Kit (1 Holder, 2 Cartridges)	PRP-X100	79383
	Replacement Cartridges, 5/pack	PRP-X100	79385
Analytical / PEEK	Kit (1 Holder, 2 Cartridges)	PRP-X110	79727
LLIX	Replacement Cartridges, 5/pack	PRP-X110	79729
	Cartridge Holder	NA	79477
	Kit (1 Holder, 1 Cartridge)	PRP-X100	79125
Semiprep/ Prep / SS	Replacement Cartridges, 2/pack	PRP-X100	79126
	Cartridge Holder	PRP-X100	5095-01

Particle Size	Quantity	Stationary Phase	P/N
5 μm	1 Gram	PRP-X100	79584
7 μm	1 Gram	PRP-X110	79827
10 μm	1 Gram	PRP-X100	79585
12 – 20 μm	1 Gram	PRP-X100	79586



PRP-X500

PRP-X500 is a superficially porous polymeric anion exchange column. The methacrylate polymeric coating of the PRP-X500 provides a more hydrophilic surface, preventing hydrophobic interaction sample losses typically seen on other commercially available protein HPLC columns. Recovery of sample is excellent with PRP-X500 and the support's limited permeability prevents proteins from entering the pores and unfolding, which causes peak ghosting. The superficially porous properties of the packing material improves mass-transfer, shortening the diffusion path of the analyte. This results in shortened run times, improved resolution, and sharp sample bands.

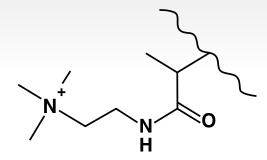
Pore Size: Superficially porous

Exchange Capacity: 1.6 meq/gm

Material: Methacrylamido propyl trimethyl

ammonium chloride (SAX)

Applications: Proteins, peptides, and DNA/RNA



PEEK Columns

ID	Length	Particle Size	P/N
4.6 mm	50 mm	7 μm	79474
4.0 111111	150 mm	7 μm	79573

Custom columns are available. Learn more by visiting our website.

Guard Cartridge Kits and Accessories

Size/Material	Description	P/N
Analytical / PEEK	Kit (1 Holder, 2 Cartridges)	79319
	Replacement Cartridges, 5/pack	79320
	Cartridge Holder	79477
Semiprep/ Prep / SS	Kit (1 Holder, 1 Cartridge)	79866
	Replacement Cartridges, 2/pack	79865
11007 00	Cartridge Holder	5095-01

Guard Columns

ID	P/N
Semiprep/Preparative Guard Column	79919

Custom columns are available. Learn more by visiting our website.

Particle Size	Quantity	P/N
7 μm	1 Gram	79594
12 – 20 μm	1 Gram	79595
30 – 50 μm	1 Gram	79596



ION CHROMATOGRAPHY COLUMNS | ANION EXCHANGE COLUMNS

PRP-X600

PRP-X600 is a superficially porous support. Superficial porosity results in fast separation with better sample capacity and shortened diffusion path, resulting in sharper sample bands than non-porous supports. Rapid gradient changes typically lower column efficiency, however, PRP-X600 shows very favorable biomolecule separation efficiency with much shorter run times when rapid gradient changes are employed.

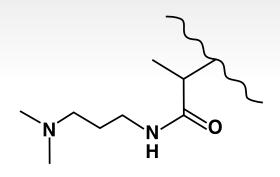
Pore Size: Superficially porous

Exchange Capacity: Adjustable by pH

Material:

Poly(dimethylamidopropylmethacrylamide) (WAX)

Applications: Nucleic acids such as single stranded/double stranded RNA and DNA, peptides, and proteins



PEEK Columns

ID	Length	Particle Size	P/N
2.1 mm	150 mm	7 μm	79220
4.6 mm	50 mm	7 μm	79360
	250 mm	7 μm	79189
			4 4:

Custom columns are available. Learn more by visiting our website.

Guard Cartridge Kits and Accessories

Size/Material	Description	P/N
Analytical /	Kit (1 Holder, 2 Cartridges)	79361
	Replacement Cartridges, 5/pack	79362
	Cartridge Holder	79477

Particle Size	Quantity	P/N
7 μm	1 Gram	79597
12 – 20 μm	1 Gram	79598
30 – 50 μm	1 Gram	79599



RCX-10

Hamilton RCX-10 columns are designed with high exchange capacity for quality carbohydrate separation. Isocratic or gradient separations can be used depending on the complexity of the mixture. A pulsed amperometric detector (PAD) is recommended for gradient separations to utilize the full potential of this column. High pH can be used to enhance carbohydrate separation on RCX-10 and RCX-30 columns due to the negative charge of sugars at basic pH.

Pore Size: 100 Å

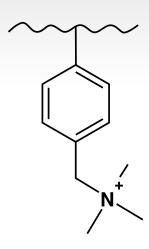
Exchange Capacity: 0.35 meq/gm

Material: PS-DVB/Trimethyl

ammonium exchanger

Applications: Carbohydrates,

polysaccharides, sugar oligomers up to DP8



Stainless Steel Columns

ID	Length	Particle Size	P/N
4.1 mm	250 mm	7 μm	79440
Custom colu	ımns are availal	ole. Learn more by visiting our webs	ite.

PEEK Columns

ID	Length	Particle Size	P/N
4.6 mm	250 mm	7 μm	79388

Custom columns are available. Learn more by visiting our website.

Guard Cartridge Kits and Accessories

Size/Materia	I Description	P/N
	Kit (1 Holder, 2 Cartridges)	79462
Analytical / SS	Replacement Cartridges, 5/pack	79463
	Cartridge Holder	32908
	Kit (1 Holder, 2 Cartridges)	79378
Analytical / PFFK	Replacement Cartridges, 5/pack	79379
, , , , , , , , , , , , , , , , , , , ,	Cartridge Holder	79477

Guard Columns

Description	P/N
Analytical Guard Column	79292

Custom columns are available. Learn more by visiting our website.

Particle Size	Quantity	P/N
7 μm	1 Gram	79703
12 – 20 μm	1 Gram	79704



ION CHROMATOGRAPHY COLUMNS | ANION EXCHANGE COLUMNS

RCX-30

Hamilton RCX-30 columns have further increased exchange capacity from RCX-10 columns. This results in longer retention and better separation of carbohydrate mixtures. High pH can be used to enhance carbohydrate separation on RCX-10 and RCX-30 columns due to the negative charge of sugars at basic pH.

Pore Size: 100 Å

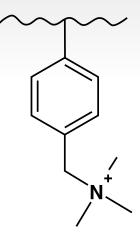
Exchange Capacity: 1.0 meq/gm

Material: PS-DVB/Trimethyl

ammonium exchanger

Applications: Complex mono- and

disaccharide separation



Stainless Steel Columns

ID	Length	Particle Size	P/N
4.1 mm	250 mm	7 μm	79803

Custom columns are available. Learn more by visiting our website.

PEEK Columns

ID	Length	Particle Size	P/N
4.6 mm	150 mm	7 μm	79370
4.0 111111	250 mm	7 μm	79877

Custom columns are available. Learn more by visiting our website.

Guard Cartridge Kits and Accessories

Size/Material	aterial Description	
Analytical /	Kit (1 Holder, 2 Cartridges)	79371
	Replacement Cartridges, 5/pack	79372
I LLIX	Cartridge Holder	79477

Particle Size	Quantity	P/N
7 μm	1 Gram	79705
12 – 20 μm	1 Gram	79706



Specialty Anion Exchange Columns

Hamilton offers four anion exchange columns with resins and dimensions specifically designed to optimize particular aspects of anion separation.

Anion Resolution (P/N 79668)

This column is designed for enhanced anion resolution with high separation efficiency. It has high sample loading capacity and can be used to analyze low and high anion concentrations in the same run.

Anion Fast (P/N 79669)

This column is designed for fast separation of common anions (under 15 minutes). Sample concentrations should be between 1 and 500 ppm.

Anion Micro (P/N 79670)

This column is ideal for separating limited sample amounts with high resolution. It can be used with micropumps with µL/min flow rates.

Anion Trace (P/N 79671)

This column results in improved signal-to-noise for very low anion concentrations (ppb). It also yields improved peak shape and retention times for late-eluting anions.



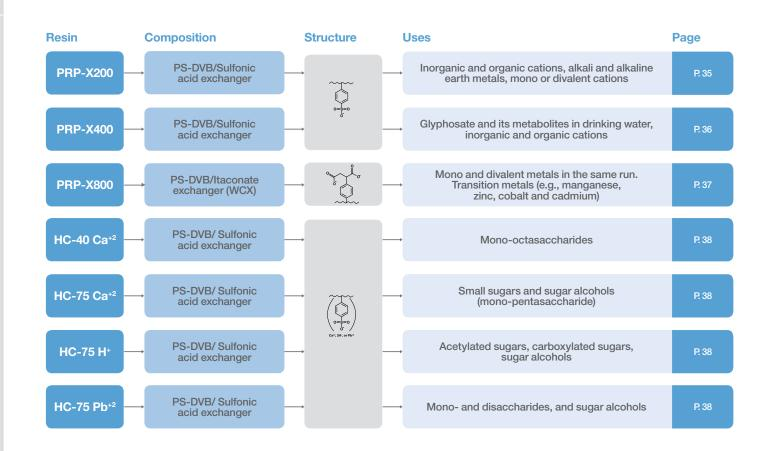




Cation Exchange Columns

Cation exchange chromatography is used for the separation and analysis of ionic compounds. Such separations are significantly affected by the pH of the mobile phase. All of Hamilton's cation exchange columns are polymeric and allow for the use of the full range of pH. This means that highly acidic or highly basic conditions can be

employed for improved separations without detriment to the column. Each resin is based on an anionic functionalization of poly (styrene-divinylbenzene) (PS-DVB). Different base anions, exchange strengths, and column dimensions can be chosen to fit a broad range of needs.





PRP-X200

PRP-X200 columns can quickly resolve alkali metals, alkaline earth metals, and ammonium. One unique feature of this column is that the resolution between any two ions in the alkali metal series can be increased or decreased by changing the concentration of methanol in the mobile phase; allowing focus on the particular ion of interest and reducing interference from other ions in the sample.

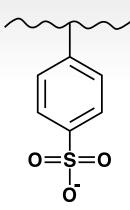
Pore Size: 100 Å

Exchange Capacity: 35 µeq/gm

Material: PS-DVB/Sulfonic acid exchanger

Applications: Inorganic and organic cations, alkali and alkaline earth metals, mono or

divalent cations



Stainless Steel Columns

ID	Length	Particle Size	P/N
2.1 mm	150 mm	10 μm	79394
	100 mm	10 μm	79363
4.1 mm	150 mm	mm 10 μm	79441
	250 mm	10 μm	79442

Custom columns are available. Learn more by visiting our website.

Guard Cartridge Kits and Accessories

Size/Material	Description	P/N
	Kit (1 Holder, 2 Cartridges)	79456
Analytical / SS	Replacement Cartridges, 5/pack	79449
	Cartridge Holder	32908
	Kit (1 Holder, 2 Cartridges)	79368
Analytical /	Replacement Cartridges, 5/pack	79369
	Cartridge Holder	79477

PEEK Columns

ID	Length	Particle Size	P/N
4.6 mm	150 mm	10 μm	79384
4.0 111111	250 mm	10 μm	

Custom columns are available. Learn more by visiting our website.

Guard Columns

Description	P/N	
Analytical Guard Column	79288	
Semiprep/Preparative Guard Column	79914	

Custom columns are available. Learn more by visiting our website.

Particle Size	Quantity	P/N
10 μm	1 Gram	79587
12 – 20 μm	1 Gram	79588



ION CHROMATOGRAPHY COLUMNS | CATION EXCHANGE COLUMNS

PRP-X400

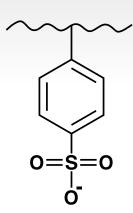
The PRP-X400 column provides a fast separation for glyphosate and its metabolites, due in part to the higher exchange capacity of the resin. It also performs well in other separations, such as inositol and sugar alcohols. This column operates well at room temperature, so a column heater is not necessary for glyphosate separation. PRP-X400 columns are also very cost effective relative to most glyphosate columns.

Pore Size: 100 Å

Exchange Capacity: 2.5 meq/gm

Material: PS-DVB/Sulfonic acid exchanger

Applications: Glyphosate and its metabolites in drinking water, inorganic and organic cations



Stainless Steel Columns

	ID	Length	Particle Size	P/N
	2.1 mm	250 mm	7 μm	79398
	4.1 mm	150 mm	7 μm	79717
	4.1 111111	250 mm 7 μm	79473	

Custom columns are available. Learn more by visiting our website.

PEEK Columns

ID	Length	Particle Size	P/N
4.6 mm	250 mm	10 μm	79387

Custom columns are available. Learn more by visiting our website.

Guard Cartridge Kits and Accessories

	Size/Material	Description	P/N
	Analytical /	Kit (1 Holder, 2 Cartridges)	79224
		Replacement Cartridges, 5/pack	79225
		placement Cartridges, 5/pack 79225 rtridge Holder 32908 (1 Holder, 2 Cartridges) 79376 placement Cartridges, 5/pack 79377 rtridge Holder 79477	
	Analytical / PEEK	Kit (1 Holder, 2 Cartridges)	79376
		Replacement Cartridges, 5/pack	79377
		Cartridge Holder	79477
		Kit (1 Holder, 1 Cartridge)	79131
	Semiprep/ Prep / SS	Replacement Cartridges, 2/pack	79132
	11007.00	Cartridge Holder	5095-01

Guard Columns

Description	P/N
Analytical Guard Column	79290
Semiprep/Preparative Guard Column	79916

Custom columns are available. Learn more by visiting our website.

Particle Size	Quantity	P/N	
7 μm	1 Gram	79591	
12 – 20 μm	1 Gram	79592	
30 – 50 μm	1 Gram	79593	



PRP-X800

The PRP-X800 is a polymeric cation exchange column functionalized with itaconic acid that performs the isocratic separation of monoand divalent cations such as lithium, sodium, ammonium, potassium, magnesium, and calcium. The column offers excellent durability, is stable to any concentration organic solvent, and enables dynamic control of exchange capacity. Detection is via conductivity or indirect UV, depending on the mobile phase.

Pore Size: 100 Å

Exchange Capacity: 1.6 meq/gm

Material: PS-DVB/Itaconate exchanger (WCX)

Applications: Mono- and divalent metals, transition metals (e.g., manganese, zinc, cobalt,

and cadmium)

Stainless Steel Columns

ID	Length	Particle Size	P/N
4.1 mm	150 mm	7 μm	79855
	250 mm	7 μm	79828

Custom columns are available. Learn more by visiting our website.

Guard Cartridge Kits and Accessories

Size/Material	Description	P/N
	Kit (1 Holder, 2 Cartridges)	79830
Analytical / SS	Replacement Cartridges, 5/pack	79832
00	Cartridge Holder	32908
Analytical / PEEK	Kit (1 Holder, 2 Cartridges)	79831
	Replacement Cartridges, 5/pack	79833
	Cartridge Holder	79477

Guard Columns

Description	P/N	
Analytical Guard Column	79294	

Custom columns are available. Learn more by visiting our website.



ION CHROMATOGRAPHY COLUMNS | CATION EXCHANGE COLUMNS

HC-40 and HC-75

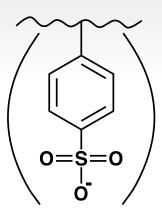
HC-40 and HC-75 resins are soft gel column packings designed for oligosaccharide separations. The mobile phase of these columns is water without salts or buffer. This simplifies mobile phase preparation, reduces cost, and broadens the use of available detectors. Each of these columns has distinct retention characteristics and is designed for specific separations.

Pore Size: 100 Å

Exchange Capacity: 5 meq/gm

Material: PS-DVB/Sulfonic acid exchanger

Applications: Oligosaccharides (degree of polymerization ≤ 8)



Ca⁺², 2H⁺, or Pb⁺²

Stainless Steel Columns

50 mm	HC-75 Ca+ ² HC-75 H ⁺ HC-75 H ⁺	79431 79476 79547
00 mm		
	HC-75 H+	79547
00 mm	HC-75 Pb ⁺²	79240
05 mm	HC-75 H+	79544
05 mm	HC-75 Ca ⁺²	79436
05 mm	HC-75 Pb ⁺²	79438
05 mm	HC-40 Ca ⁺²	79432
	05 mm 05 mm 05 mm	05 mm HC-75 Ca*2 05 mm HC-75 Pb*2

Guard Cartridge Kits and Accessories

Size/Material	Description	Stationary Phase	P/N
	Kit (1 Holder, 1 Cartridge)	Carbonate	79866
	Replacement Cartridges, 2/pack	Carbonate	79865
Semiprep/ Prep / SS	Kit (1 Holder, 1 Cartridge)	Hydrogen	79133
11007.00	Replacement Cartridges, 2/pack	Hydrogen	79134
	Cartridge Holder	NA	5095-01

Guard Columns

Description			P/N	
	Semiprep/Preparative Guard Column	Carbonate	79919	
	Semiprep/Preparative Guard Column	Hydrogen	79917	

Custom columns are available. Learn more by visiting our website.

Bulk Resin

Particle Size	Quantity	Form	P/N
9 μm	1 Gram	HC-75 Ca ⁺²	79709
9 μm	1 Gram	HC-75 H ⁺	79711
9 μm	1 Gram	HC-75 Pb ⁺²	79712
9 μm	1 Gram	HC-40 Ca ⁺²	79707





Ion Exclusion Columns

Mixtures of weak organic acids, like those in fruits and milk products, are frequently not very well separated by pure ion exchange methods, nor in the reversed-phase mode. Hamilton offers

a polymeric packing material for ion exclusion separations which effectively separates these mixtures. For more information on this separation mechanism, see page 11.

PRP-X300

Hamilton PRP-X300 columns offer an easy, rapid way to separate closely related alcohols and organic acids. The sulfonated poly(styrene-divinylbenzene) support separates samples via a mixed mode mechanism. Separation on the PRP-X300 is accomplished by three modes: hydrogen bonding, reversed-phase, and ion exclusion. PRP-X300 column selectivity can be altered by changing the pH of the buffer or adding an organic modifier (e.g., methanol, acetonitrile). The support's stability to organic solvents makes it possible to analyze samples that are too highly retained on conventional ion exclusion supports.

The high performance packing ensures narrow peaks under isocratic conditions. The use of isocratic conditions allows samples to be analyzed one after another without waiting for column re-equilibration. Most samples require only minimal preparation before injection, increasing sample throughput in the lab.

Pore Size: 100 Å

Material: PS-DVB/ Sulfonic acid

Applications: Organic acids and alcohols



HPLC COLUMNS AND ACCESSORIES | ION EXCLUSION COLUMNS

PRP-X300 (Cont.)

Stainless Steel Columns

ID	Length	Particle Size	P/N	
2.1 mm	250 mm	7 μm	79397	
4.1 mm	150 mm	7 μm	79464	
	250 mm	7 μm	79465	
Custom columns are available. Learn more by visiting our website.				

PEEK Columns

ID	Length	Particle Size	P/N
4.6 mm	150 mm	7 μm	79475

Custom columns are available. Learn more by visiting our website.

Guard Cartridge Kits and Accessories

	Size/Material	Description	P/N
	Analytical /	Kit (1 Holder, 2 Cartridges)	79460
		Replacement Cartridges, 5/pack	79453
		Cartridge Holder	32908
	Analytical / PEEK	Kit (1 Holder, 2 Cartridges)	79373
		Replacement Cartridges, 5/pack	79374
		Cartridge Holder	79477
		Kit (1 Holder, 1 Cartridge)	79129
	Semiprep/ Prep / SS	Replacement Cartridges, 2/pack	79130
		Cartridge Holder	5095-01

Guard Columns

Description	P/N
Analytical Guard Column	79289
Semiprep/Preparative Guard Column	79915
Custom columns are available. Learn more by visiting	our website

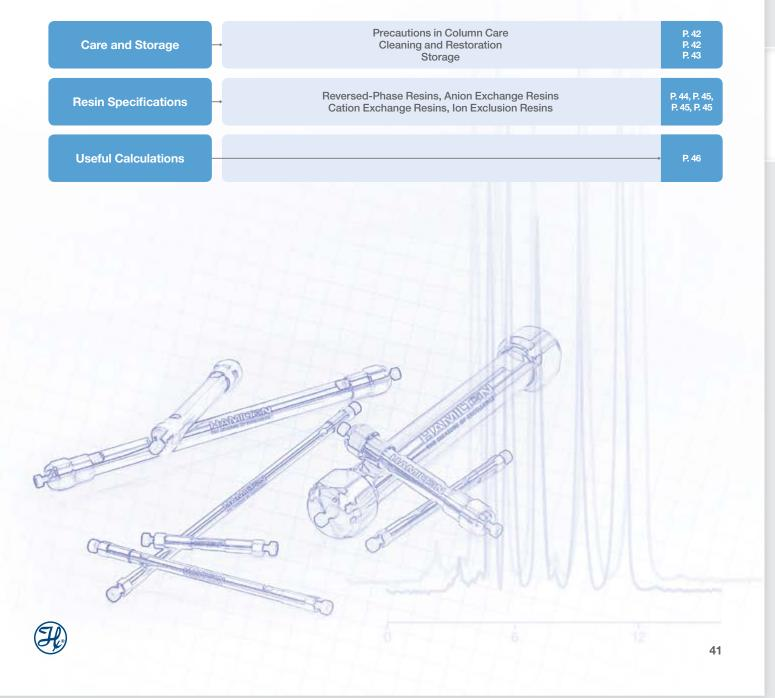
Bulk Resin

Particle Size	Quantity	P/N
7 μm	1 Gram	79589
12 – 20 μm	1 Gram	79590



HPLC Columns Technical Reference

This section includes information on the care and storage of Hamilton HPLC columns, specifications on each column resin, and some common chromatography calculations. For more information on a specific part number or application, visit our website at HamiltonCompany.com/HPLC or contact a local Hamilton representative.





Care and Storage

Precautions in Column Care

- Routinely monitor the column's performance.
- Switch only between mutually miscible mobile phases.
- Avoid the possibility of precipitation of salts in the column.
- Use only filtered and degassed mobile phases.
- Do not allow the column to dry out.
- Keep the column capped with the end plugs that came with the column when not in use.
- Using guard columns is highly recommended to remove particulate matter or impurities which may permanently bind to the polymer packing materials inside the analytical column.

Cleaning and Restoration

Unusually high operating pressure is an indication of a plugged inlet frit. It may be cleared by reversing flow through the column for 5 – 10 column volumes.

Before using this method, reverse the flow of the column so that the mobile phase is entering what was the outlet. Do not connect the column to the detector. The previously noted precautions also apply to restoration. Be sure that the solvents are miscible and that salts will not precipitate.

Diminished column performance may be the result of column fouling or contamination. Column performance may be rejuvenated by following the column-specific procedure on the next page.





Cleaning and Restoration (Cont.)

Column Restoration Procedures PRP-1, PRP-C18, PRP-3, PRP-h5, HxSil C8, HxSil C18 Flush with 40:40:20 (ACN:IPA:H₂0) PRP-X100, PRP-X110/110S Flush 50 mL of methanol with 1% 6 N nitric acid PRP-X200, PRP-X300 Inject several times with 100 µL of 1 N nitric acid Inject several times with PRP-X400 $100~\mu\text{L}$ of 0.1 M potassium EDTA Flush with 50 mL of 0.1 N $\,$ RCX-10 sodium hydroxide Flush with 150 mL of 0.1 N RCX-30 sodium hydroxide Calcium Form Flush with 1% calcium chloride at 0.1 mL/min overnight Hydrogen Form HC-75 Flush with 0.1 N sulfuric acid at 0.1 mL/min overnight Lead Form Flush with 1% lead nitrate at 0.1 mL/min overnight Calcium Form HC-40 Flush with 1% calcium chloride at 0.1 mL/min overnight

Storage

For prolonged storage, use a storage solvent that will inhibit bacterial and mold growth such as 40% methanol and 60% water. If the mobile phase was buffer, flush all salts out before flushing with methanol/water storage solvent mixture.





Resin Specifications

Specifications of the available column resins can be found below, including polymeric-based (Poly(styrene-divinylbenzene), PS-DVB) and silica-based (HxSil) resins.

Reversed-Phase Resins

Polymer columns:

- Temperature limit: 5 85 °C
- Mobile phase limit: pH 1 13, 0 – 100% aqueous, organic modifier
- Buffer strength: 0.0 0.5 N

Silica columns:

- Temperature limit: 5 60 °C
- Mobile phase limit: pH 1.5 10, 0 – 100% aqueous, organic modifier

Packing Name	Support Material	Pore Size	Maximum Pressure
PRP-C18	C18 bonded to PS-DVB	100 Å	5,000 psi
PRP-1	PS-DVB	100 Å	5,000 psi
PRP-3	PS-DVB	300 Å	5,000 psi
PRP-h5	Fluorinated PS-DVB	300 Å	5,000 psi
HxSil C8	C8 bonded to silica	110 Å	6,000 psi
HxSil C18	C18 bonded to silica	110 Å	6,000 psi



Anion Exchange Resins

- Anion exchange columns have pH-dependent ranges of usable temperatures: pH 1 7.9 (5 60 °C), pH 8 13 (5 30 °C)
- Mobile phase can be pH 1 13, 0 100% organic modifier
- The maximum pressure is 5,000 psi

Packing Name	Support Material	Exchange Capacity	Pore Size	Maximum Pressure
PRP-X100	PS-DVB with Trimethyl ammonium Exchanger	0.19 meq/gm	100 Å	0.0 – 0.5 N
PRP-X110	PS-DVB with Trimethyl ammonium Exchanger	0.11 meq/gm	100 Å	0.0 – 0.5 N
PRP-X500	Poly(meth-acryl amido-propyl Trimethyl-ammonium chloride)	1.6 meq/gm	Superficially porous	0.0 – 2.0 N
PRP-X600	Poly(dimethyl amido-propyl meth-acrylamide)	1.6 meq/gm	Superficially porous	0.0 – 1.0 N
RCX-10	PS-DVB with Trimethyl ammonium Exchanger	0.35 meq/gm	100 Å	0.0 – 1.0 N
RCX-30	PS-DVB with Trimethyl ammonium Exchanger	1.0 meq/gm	100 Å	0.0 – 1.0 N

Cation Exchange Resins

Packing Name	Support Material	Exchange Capacity	Pore Size	Temp. Limits	Mobile Phase Limits	Buffer Strength	Maximum Pressure
PRP-X200	PS-DVB Sulfonate Exchanger	35 µeq/gm	100 Å	5 – 60 °C	pH 1 – 13, 0 – 100% aqueous, organic modifier	0.0 – 0.5 N	5,000 psi
PRP-X400	PS-DVB Sulfonate Exchanger	2.5 meq/gm	N/A	5 – 60 °C	pH 1 – 13, 0 – 100% aqueous, organic modifier	0.0 – 5.0 N	5,000 psi
PRP-X800	PS-DVB Itaconate Exchanger	1.6 meq/gm	100 Å	5 – 60 °C	pH 1 – 13, 0 – 100% aqueous, organic modifier	0.0 – 0.5 N	5,000 psi
HC-40 Calcium	PS-DVB Sulfonate Exchanger	5 meq/gm	Gel-type	25 – 90 °C	100% Water	Water	1,000 psi
HC-75 Calcium	PS-DVB Sulfonate Exchanger	5 meq/gm	Gel-type	25 – 90 °C	100% Water 0 – 40% Acetonitrile	Water	400 psi
HC-75 Hydrogen	PS-DVB Sulfonate Exchanger	5 meq/gm	Gel-type	25 – 90 °C	100% Water 0 – 40% Acetonitrile	0.0 – 0.05 N	400 psi
HC-75 Lead	PS-DVB Sulfonate Exchanger	5 meq/gm	Gel-type	25 – 90 °C	100% Water 0 – 40% Acetonitrile	Water	400 psi

Ion Exclusion Resins

Packing	Support Material	Exchange	Pore	Temp.	Mobile	Buffer	Maximum
Name		Capacity	Size	Limits	Phase Limits	Strength	Pressure
PRP-X300	PS-DVB Sulfonate Exchanger	0.17 meq/gm	100 Å	5 – 60 °C	pH 1 – 13, 0 – 100% aqueous, organic modifier	0.0 – 0.5 N	5,000 psi



HPLC COLUMNS TECHNICAL REFERENCE | USEFUL CALCULATIONS



Useful Calculations

Retention Factor

Retention factor (k) relates the migration time of an analyte to the migration time of the mobile phase. Values between 2 and 10 are typically considered within the acceptable range. Values lower than this range elute too fast for accurate determination of retention time. Values larger than this range require very long run times.

$$k = \frac{(t_r - t_0)}{t_0},$$

where $t_{_{\rm R}}$ is the retention time of the analyte (taken at the peak maximum) and $t_{_{\Omega}}$ is the column dead time.

Dead time can be measured experimentally or calculated with the following equation:

$$t_0 \approx \frac{(0.68\pi r^2 L)}{F} ,$$

where r is the column inner radius (ID/2), L is the column length, and F is the flow rate.

Selectivity

Relative selectivity of a column for specific analytes can be calculated using the retention factors of the individual analytes:

$$\alpha = \frac{k_b}{k_a},$$

where a is defined as eluting before b so that $\alpha > 1$.

Plate Count

The number of theoretical plates in a column is a way of describing column efficiency. The higher the number of plates, the more efficient a column is said to be. Theoretical plates can be calculated using the equation:

$$N = 16 \left(\frac{t_r}{w}\right)^2,$$

where w is the baseline peak width.



Tailing Factor

Tailing factor quantifies the degree to which a peak is asymmetric to the longer time range. It is calculated by:

$$T_F = \frac{W_{total}}{W_{front}}$$
,

where w_{total} is the width of the peak at 5% of the height, and w_{front} is the width of the front portion of the peak (when a perpendicular is drawn from the peak apex to the baseline) measured at 5% of the height.

Values less than 1.5 are typically not a concern.

Maximum Column Load

In order to determine the maximum volume of sample that should be injected, use the following equation:

Maximum load (mL) = 15% x peak width (min) x flowrate ($^{mL}/_{min}$)

Resolution

Resolution is a quantity that takes into account both the separation of the peak maxima and the width of the individual peaks.

$$R = \frac{2[(t_R)_B - (t_R)_A]}{w_A + w_B}$$



INDEX

Index

5095-01 17, 19, 20,	7918930	7931929	7939320
21, 23, 28, 29, 36, 38, 40	7919027	7932029	7939435
32908 17, 19, 20, 21, 23, 28, 31, 35, 36, 37, 40	7922030	7934627	7939520
79101 23	7922436	7935119	7939740
7910723	7922536	7935218	7939836
7910923	7922918	7935327	7942127
79116	7924038	7935428	7942218
79117 23	7926121	7935518	7942319
7912119	7926221	7935735	7942518
7912219	7926321	79360 30	7942618
7912320	7926721	7936130	7942718
79124	7926821	7936230	7942818
79125	7926921	7936335	7943138
79126	7927021	7936527	7943238
79129	79271 21	7936618	7943327
79130	7927221	7936718	7943427
	7927321	7936835	7943638
79131	79274 21	7936935	7943838
7913236	7927721	7937032	7943927
7913338	7927821	7937132	7944031
7913438	7928021	7937232	7944135
7913523	7928619	7937340	7944235
7913623	7928728	7937440	7944318
79137 23	7928835	7937636	7944418
7913823	7928940	7937736	7944519
7913923	7929036	7937831	7944628
7914023	7929117	7937931	7944719
79141 23	7929231	7938019	7944828
7914223	7929328	7938119	7944935
7914323	7929437	7938220	7945123
7914423	7929520	7938328	7945223
79147 20	7929621	7938435	7945340
7915418	7929823	7938528	7945420
79174 28	7929923	7938736	7945528
79181 28	7931719	7938831	7945635
7918620	7931819	7939220	7945823



7945923	7958019	7968317	7979217
7946040	7958119	7968417	7979317
7946120	7958219	7968517	7979420
7946231	7958319	7968617	7979518
7946331	7958428	7968717	7980018
7946440	7958528	7968817	79803 32
7946540	7958628	7968917	7981027
7946620	7958735	7969017	7981227
7946820	7958835	7970120	7982018
7946920	7958940	7970220	7982728
7947336	7959040	7970331	7982837
7947429	7959136	7970431	79830 37
7947540	7959236	7970532	7983137
7947638	7959336	7970632	7983237
7947717, 19, 20, 28,	7959429	7970738	7983337
29, 30, 31, 32, 35, 36, 37, 40	7959529	7970938	7985228
7947818	7959629	79711 38	7985537
7947918	7959730	79712 38	79865 29, 38
7949318	7959830	79717 36	79866 29, 38
7949518	7959930	7972628	79868 23
7949618	79665 28	7972728	79869 23
7949918	79668 28	7972828	7987732
7952518	79669 28	7972928	7988923
7952620	7967028	7973227	7991219
7952918	7967128	7973327	7991328
7953118	7967217	7973427	7991435
7953827	7967317	7973527	7991540
7954438	7967417	7973828	7991636
7954738	7967517	79741 28	7991738
7955819	7967617	7974328	7991817
7956718	7967717	7975019	7991929, 38
7957119	7967817	7975118	7992020
7957329	7967917	7975318	7992121
7957420	7968017	7975518	7992223
7957819	7968117	7979018	7992323
7957919	7968217	7979117	. 3020






INDEX







AUTHORIZED DISTRIBUTOR

MZ-Analysentechnik GmbH, Barcelona-Allee 17 • D-55129 Mainz Tel +49 6131 880 96-0, Fax +49 6131 880 96-20 e-mail: info@mz-at.de, www.mz-at.de

©2017 Hamilton Company. All rights reserved.
All other trademarks are owned and/or registered by Hamilton Company in the U.S. and/or other countries
Lit. No. L80096 — 05/2017

HAMILT®N®

Web: www.hamiltoncompany.com USA: 800-648-5950 Europe: +40-356-635-050

Hamilton Americas & Pacific Rim

Hamilton Company Inc. 4970 Energy Way Reno, Nevada 89502 USA Tel: +1-775-858-3000 Fax: +1-775-856-7259 sales@hamiltoncompany.com Hamilton Europe, Asia & Africa Hamilton Central Europe S.R.L. str. Hamilton no. 2-4 307210 Giarmata, Romania Tel: +40-356-635-050 Fax: +40-356-635-060 contact.lab.ro@hamilton.ch

To find a representative in your area, please visit hamiltoncompany.com/contacts.